

Disability Support Programs & Services Division (DSPS)/ General Counseling Division

Presenting Team:

Laureen Balducci, M.S.

Cathy Patel, M.S.

Betty Inoue, M.A.

Marco Tovar, M.A.

Sushini Chand, Ed.D.

Patricia Del Rio, M.A.



Disability Support Programs & Services (DSPS) Core Priorities:

Adapted Physical Education (APE)

- Classes Gym, pool
- Support staff





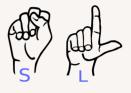


Disability Support Services (DSS)

 Counseling, classes, tutoring, notetaking, accommodations, accommodated testing, mobility cart services

Deaf Hard of Hearing Services (DHHS)

- Captioning services
- ASL interpreting





Hope Services

- Classes
- Student support

DSPS

Data 2021-2022:

- Attention Deficit Disorder/ADHD: 145
- Autism Spectrum Disorder: 169
- Blind Low-Vision: 30
- Deaf and Hard of Hearing: 26
- Intellectual Disability: 120
- Learning Disability: 159
- · · · · Mental Health: 267
- Other Health Impairment: 93
- Physical Disability: 99
- Traumatic Brain Injury: 44

"Allowing a student with a hidden disability (ADHD, Anxiety, Dyslexia) to struggle academically or socially when all that is needed for success are appropriate accommodations and explicit instruction, is no different than failing to provide a ramp for a person in a wheelchair".

DSPS Course Data 2021-2022

			2020-2	!1	2021	-22	Secti	on	FT	ES
Credit Status	Term	Department	Sections	FTES	Sections	FTES	Count	Percent	Count	Percent
Credit	Summer	EDAC	5	27.64	4	99.39	-1	-20%	71.75	260%
Credit	Summer	PEA	11	6.05	9	4.49	-2	-18%	-1.56	-26%
Credit	Fall	EDAC	7	34.5	7	107.6	0	0%	73.1	212%
Credit	Fall	LS	1	1.78	1	1.24	0	0%	-0.54	-30%
Credit	Fall	PEA	9	11.14	15	15.57	6	67%	4.43	40%
Credit	Winter	EDAC	3	76.56	6	108.21	3	100%	31.65	41%
Credit	Winter	LS	3	4.53	1	1.51	-2	-67%	-3.02	-67%
Credit	Winter	PEA	9	10.07	10	10.14	1	11%	0.07	1%
Credit	Spring	EDAC	9	95.54	8	109.1	-1	-11%	13.56	14%
Credit	Spring	LS	1	1.42	1	1.6	0	0%	0.18	13%
Credit	Spring	PEA	9	10.74	12	14.34	3	33%	3.6	34%
Total			67	279.97	74	473.19	7	10%	193.22	69%

.

DHHS

Core Priorities:

- Provide DHHS accommodations in the classroom for our 26 students currently in the program (students take anywhere between 1-3 classes per quarter, which equals out to about 26 - 78 classes that we provide support for each quarter)
- Provide weekly tutoring sessions, registration and counseling appts., student life support
 (clubs, meetings with financial aid, health services etc.), class project meetings, instructor 1 on-1 appts., etc.
- Accommodate requests whenever possible for on campus public events
- Coordinate services for any Deaf employees on campus and assist with services as needed
- Provide support for faculty and staff regarding captioning videos, training departments on how to work with DHH students and one-on-one support as needed

DHHS Team:

- Department of 8 people: 4 interpreters, 3 captioners, 1 supervisor
- TEA's from outside agencies to fill in any coverage gaps



DSPS - Plans for Improvement

- Hire 1 full time APE staff position by combining the existing 2 part-time positions (Spring 2022)
- Hire mobility cart driver position (Spring 2022)
- Update DSPS policy/processes that reflects CCC State Chancellor's priorities, FHDA District, & De Anza
- Fully utilize ClockWork: Implement new criteria/updates to improve access to students, faculty, staff, and to generate more accurate data
- Continue to attend State-wide meetings, Regional meetings, and DSPS conferences to learn best practices and new technology
- Increase enrollment for Hope Services, APE and EDAC; create new curriculum
- Continue outreach to targeted area high schools, community agencies, and programs



General Counseling

Core Priorities:

- Offer exemplary academic, career, transfer and personal counseling to students
- Teach students though a robust list of COUN classes on topics such as orientation to college, human development, study skills, time management, human sexuality, and career life planning
- Market and outreach to potential students by establishing relationships with area high schools, community centers, and adult education facilities
- Market and in-reach Counseling Division services and support to students currently enrolled

General Counseling

Data 2021-2022:

Counseling/Advising Services (Duplicated count)	Spring 2021	Summer 2021	Fall 2021	Winter 2022**	Spring 2022 (4/4 - 4/21)	Total by category
Appointments	2173	1092	2674	1953	578	8470
Drop-in*	2003	2752	2175	2365	627	9922
Total contacts per quarter:	4176	3844	4849	4318	1205	18392

^{*}Data Includes Counselor/Adviser drop-in, Online Advising & Staff Support Data

- The student to GC ratio is approximately 1300 to 1 (9 full-time Counselors, 2 Article 19 Counselors & 1.5 Advisers)
- These numbers do not consistently include the number of emails and phone calls returned to students from Counselors

^{**}Spring Break Data Included

General Counseling

Plans for Improvement:

- Hire a General Counselor (2022)
- Hire a Transfer Counselor/Coordinator (2022)
- Hire an Early Alert Counselor
- Hire Student Success Specialists
- Partner with area high schools to increase enrollment
- Partner with Guided Pathway's Villages to increase retention

Transfer Center

Core Priorities:

- Identify and increase the number of students who choose to transfer
- Increase the percentage of students who transfer with a focus on students of historically marginalized populations
- Partner with campus community to ensure that the transfer of students is a high priority
- Increase the number of students utilizing the Transfer Center
- Increase the number of collaborations with other student service programs, instructional faculty, and community organizations.

Transfer Center

Data 2021-2022:

Activities (duplicated)	Spring 21	Summer 21	Fall 21	Winter 22	Spring 22	Total by category
Appointments	337	205	246	236	In Progress	1024
Drop-in	396	123	480	444	In Progress	1443
Outreach Activities			255	131		386
Transfer Celebration	44					44
Transfer Center Workshops	98	288	396	115	In Progress	897
Transfer Day			282			282
University Rep. visits	136	48	181	40		405
Total contacts per quarter:	1011	664	1840	966	In Progress	4481

Transfer Center

Plans for Improvement:

- Targeted and ongoing outreach to students with historically low rates of transfer
- Outreach & Marketing campus wide that includes:
 - Transfer Center Canvas shell rollout
 - Create Transfer Center handouts (virtual and for print)
 - Social media marketing campaign (Insta, Discord)
 - Annual Transfer Celebration
- Increase collaborations with other student services and instructional faculty through Guided Pathways
- Update transfer website including a series of transfer videos

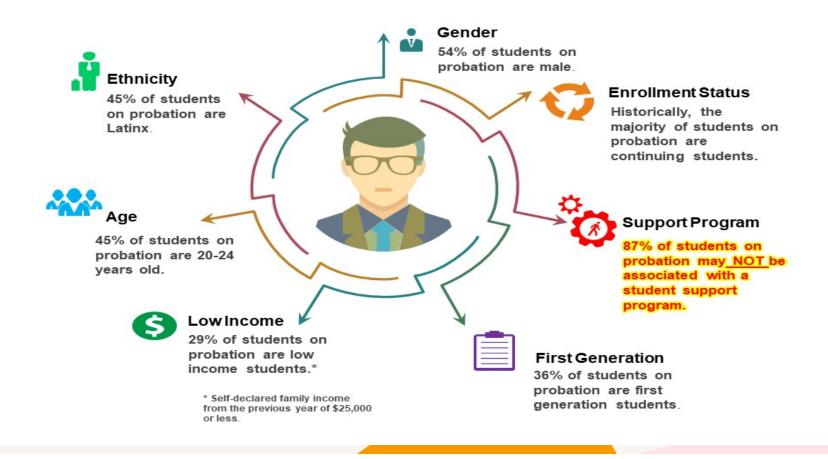
Core Priorities:

• Bridge the gaps in student services

- Partner and collaborate with the campus community
- In-reach to currently enrolled and formally enrolled students
- Provide intentional services to meet student needs thru:
 - High Touch, High Frequency, and High-Quality Model
 - Student Validation and Growth Mindset Approach
 - Personal and Case Management Counseling
 - o Data Collection to Inform Decision-Making



1168 Students on Academic/Progress Probation – Winter 2022



Academic & Progress Probation

Students Served/Contacted							
Academic Year	2019-20	2020-21	*2021-22				
Unduplicated Count of Students	1331	1214	2495				
Total Student Contacts	2449	3141	7352				
Appointments	456	594	1483				
Drop-ins Including:	1993	2547	5201				
Video/Zoom	3	97	94				
Phone Calls	568	1516	4397				
Emails	537	1110	1943				
В	ook Vouch	ers					
Academic Year	2019-20	2020-21	*2021-22				
Number of Students Provided	-	60	127				
Total Amount	-	\$10,360	\$22,113				
Strength Thru Adversity Scholarship							
Academic Year	2019-20	2020-21	*2021-22				
Number of Students Provided	-	-	9				
Total Amount	-	-	\$2,325				

Academic & Progress Probation

Academic & Progress Probation Term-to-Term									
Fall 2019	Winter 2020*	Spring 2020	Fall 2020	Winter 2021	Spring 2021*	Fall 2021	Winter 2022		
1412	662	565	696	294	1117	849	1077		
134	222	108	61	68	13	59	16		
37	41	7	0	90	5	67	52		
171	263	115	61	158	18	126	68		
	1412 134 37	Fall 2019 Winter 2020* 1412 662 134 222 37 41	Fall 2019 Winter 2020* Spring 2020 1412 662 565 134 222 108 37 41 7	Fall 2019 Winter 2020* Spring 2020 Fall 2020 1412 662 565 696 134 222 108 61 37 41 7 0	Fall 2019 Winter 2020* Spring 2020 Fall 2020 Winter 2021 1412 662 565 696 294 134 222 108 61 68 37 41 7 0 90	Fall 2019 Winter 2020* Spring 2020 Fall 2020 Winter 2021 Spring 2021* 1412 662 565 696 294 1117 134 222 108 61 68 13 37 41 7 0 90 5	Fall 2019 Winter 2020* Spring 2020 Fall 2020 Winter 2021 Spring 2021* Fall 2021 1412 662 565 696 294 1117 849 134 222 108 61 68 13 59 37 41 7 0 90 5 67		

*Winter 2020 began COVID 19 modifications; Spring 2021 academic calculation modifications ceased

- Academic and progress probation services were implemented Winter 2020
- Dramatic changes brought on by COVID 19 modifications resulted in a decreased number of students between Winter 2020 to Winter 2021
- Academic and progress probation reverted to original method of calculation Spring 2021 resulting in an increase in the number of students on academic and progress probation Spring 2021 and Winter 2022
- After only one term of working with a new group of students on academic and progress probation, we saw a dramatic increase in the number of students moving off probation in both Winter 2020 and Fall 2021
 - 54% increase in the number of students moving off probation from Fall 2019 to Winter 2020
 - O More than 100% increase in the number of students moving off probation from Spring 2021 to Fall 2021
 - O 46% decrease in the number of students moving off probation from Fall 2021 to Winter 2022 due to decrease in enrollment

Retention Program Academic & Progress Probation

Fall 2021 Cohort Course Success Fall 2021	2021-	2021-22		
	Grades	Percent		
Success	824	23%		
Non Success	1,786	51%		
Withdrew	917	26%		
Total	3,527	100%		

Fall 2021 Cohort Course Success Winter 2022	202	1-22
	Grades	Percent
Success	673	42%
Non Success	655	41%
Withdrew	263	17%
Total	1,591	100%

From Fall 2021 to Winter 2022:

- 83% Increase in their Course Success rate
- 20% Decrease in their Course Non-Success rate
- 35% Decrease in their Course Withdrawal rate

Retention Program Academic & Progress Probation

Fall 2021 Cohort Course Success for African American, Latinx, and Filipinx Fall 2022	2021-22		
Tun 2022	Grades	Percent	
Success	453	22%	
Non Success	1,076	52%	
Withdrew	550	26%	
Total	2,079	100%	

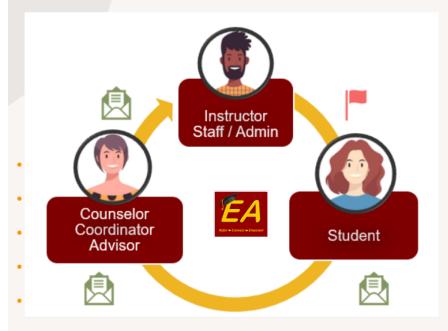
African American, Latinx, and Filipinx Winter 2022	2021-22	
	Grades	Percent
Success	349	40%
Non Success	375	43%
Withdrew	146	17%
Total	870	100%

Fall 2021 Cohort Course Success for

From Fall 2021 to Winter 2022:

- 82% Increase in their Course Success rate
- 17% Decrease in their Course Non-Success rate
- 35% Decrease in their Course Withdrawal rate

Retention Program Early Alert



Early Alert System							
	Spring 2022						
Term	Fall 2021	*Winter 2022	(04/06/22 - 04/27/22)				
Early Alerts Raised	210	120	210				
Early Alert Student Contact	407	292	84				
Number of Faculty Participation	39	23	17				
Number of Departments	17	16	11				

*Glitch with the Early Alert system. Early Alerts were raised thru the system beginning 5th/6th week of Winter 2022 term.

Plans for Improvement:

- Dedicated funding for the Retention Program
- Hire an Early Alert Counselor
- Hire Student Success Specialists
- Partner with Guided Pathways to increase overall student retention, persistence, and success
- Integrate and increase utilization of Early Alert system

Questions/Comments/Suggestions?

Many thanks for your continued support!